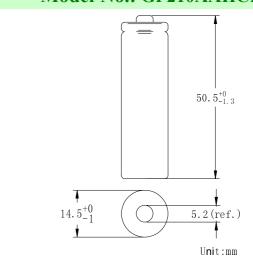


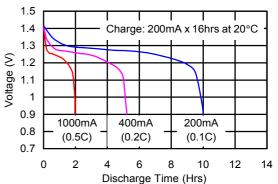
DATA SHEET

Type	: Rechargeable Nickel Metal
	Hydride Cylindrical Cell
Nominal Dimension	$\Phi = 14.5 \text{mm}$
(with Sleeve)	H = 50.5 mm
Applications	: Recommended discharge current
	200 to 6000mA
	: 1.2V
Capacity	: Rated: 2000mAh
	Typical: 2050mAh
	When discharged at 400mA to
	1.0V at 20 °C
Charge Retention	70% of nominal capacity after cell storage at
	20°C for 5years
	When discharged at 400mA to 1.0V at 20°C
- 0	: 200mA for 16 hrs at 20℃
Fast Charge	: 1000mA to 2000mA (0.5 to 1C)
	charge termination control recommended
	control parameters:
	$-\Delta V$: $0-5mV$
	DT/dt : 0.8°C/min (0.5 to 0.9C)
	0.8 - 1 °C/min (1C) TCO : 45 - 50 °C
	Timer : 105% nominal input
G . I.a	(for ref. only)
	: Up to 1500 cycles (IEC standard)
Continuous	200mA maximum current for 1 year.
Overcharge	No conspicuous deformation and/or
XX/-:-L4	leakage
Weight Internal Resistance	: 30.0g
Internal Resistance	Average $21 \text{m}\Omega$ upon fully charged
	(Max.28mΩ) at 1000Hz
	: 1.5V at 200mA charging
Ambient Temperature	: Standard Charge : 0 to 45°C
Range	Fast Charging: 10 to 45°C
	Discharge: -20 to 50°C
	Storage : -20 to 30 ℃

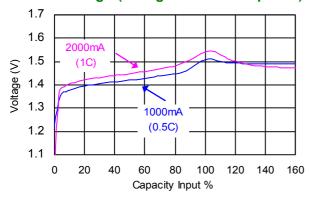
Model No.: GP210AAHCB



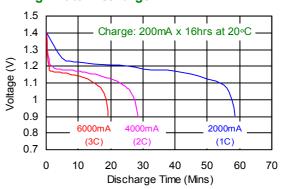
Low Rate Discharge



Fast Charge (Charge Control Required)



High Rate Discharge



The information (subject to change without prior notice) contained in this document is for reference only and should not be used as a basis for product guarantee or warranty. For applications other than those described here, please consult your nearest GP Sales and Marketing Office or Distributors.

www.gpbatteries.com

MRS6268 rev.01

